
# **Bimetal Plus**

# Integrated Thermocouple or RTD



MODEL BADDO

The Trerice **Bimetal Plus** has all the standard features of the Trerice Bimetal Thermometer, but with a "Plus." The "Plus" being an internally mounted thermocouple or RTD. This allows for remote temperature monitoring while still providing local indication. This dual sensor design eliminates the need for additional instrumentation or connections when designing a system to include both mechanical and electronic temperature sensing.

#### HOW TO ORDER

Thermowell

For corrosive or pressure

Accessories Section for details.

• Optional features available: Please consult the Options &

applications, use of a thermowell is recommended to prevent damage to the thermometer and facilitate its removal from the process (refer to pages 155-161). For correct use and application of all Bimetallic thermometers, please refer to the Bimetallic Actuated Thermometer Standard ASME B40.3.

Sample Order Number: B856 06 05 TCJ

Model	Ste	m Length <sup>*</sup>	Range Code	Sensor Type
B836	04	4" Stem	See Standard	TCE Type E Thermocouple
B856	06	6" Stem	Ranges	TCJ Type J Thermocouple
B832	09	9" Stem	Ŭ	TCK Type K Thermocouple
B852	12	12" Stem		TCT Type T Thermocouple
	15	15" Stem		<b>RTC</b> 100Ω RTD
	18	18" Stem		
	24	24" Stem		

Other lengths available: Specify in inches (48" maximum).

\* Minimum insertion length is 31/2".



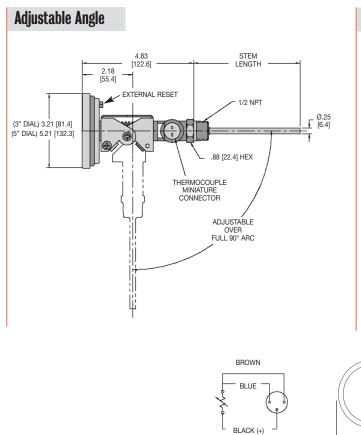
Specifications						
Models	Dial Sizes/Stem Styles					
B836 B856	3" 5" Adjustable Angle					
B832 B852	3" 5" Rear Connection					
Case	300 stainless steel, hermetically sealed					
Stem	300 stainless steel, 1/4" diameter					
Coil	Bimetallic, silicone dampened on ranges to 300°F (148°C), above 300°F not dampened					
Process Connection	Adjustable or rear, 1/2 NPT					
Electrical Connection	T/C: Miniature plug RTD: Plug with molded cordset					
Window	Double strength glass					
Pointer	Balanced, black finished					
Dial Face	Aluminum, white background with black and blue graduations and markings					
External Reset Yes						
Accuracy	±1.0 % Full Scale ASME B40.3 Grade A					
Approximate Shipping Weight						
	B832: 0.9 lbs [0.41 kg] B852: 1.4 lbs [0.64 kg] B836: 1.3 lbs [0.29 kg]					

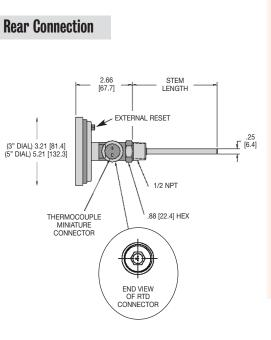
B856: 1.7 lbs [0.77 kg]

# **Bimetal Plus**

**BIMETAL THERMOMETERS** 

All dimensions are nominal. Dimensions in [ ] are in millimeters





BROWN BLUE BLACK (+) INTERNAL RTD WIRING SIZE ONLY) BROWN BLUE BLACK (+) RTD

```
- RTD CONNECTOR
```

### **Standard Ranges\***

Dual Scale (Fahrenheit & Celsius Range)			neit Only Range	Celsius	Scale Only Range	Fahrenheit		Celsius	
Range Code	Range	Range Code	Range	Range Code	Range	Figure Intervals	Minor Divisions	Figure Intervals	Minor Divisions
01	–100 to 100°F & –75° to 40°C	01F	–100° to 100°F	01C	75° to 40°C	20°	2°	10°	1°
02	–40° to 160°F $$ & –40° to 70°C	02F	–40° to 160°F	02C	–40° to 70°C	20°	2°	10°	1°
12	0° to 100°F & -20° to 40°C	12F	0° to 100°F	12C	-20° to 40°C	10°	1°	10°	1°
03	25° to 125°F & -5° to 50°C	03F	25° to 125°F	03C	–5° to 50°C	10°	1°	5°	1/2°
04	0° to 200°F & -20° to 95°C	04F	0° to 200°F	04C	–20° to 95°C	20°	2°	10°	1°
05	20° to 240°F $\ \ \& \ -10^\circ$ to 115°C	05F	20° to 240°F	05C	–10° to 115°C	20°	2°	10°	1°
27	0° to 250°F & -20° to 120°C	27F	0° to 250°F	27C	–20° to 120°C	50°	2°	20°	2°
06	50° to 300°F & 10° to 150°C	06F	50° to 300°F	06C	10° to 150°C	50°	2°	20°	2°
08	50° to 500°F & 10° to 260°C	08F	50° to 500°F	08C	10° to 260°C	50°	2°	50°	2°

\* Minimum insertion length for all ranges is  $3^{1}/_{2}$ ".

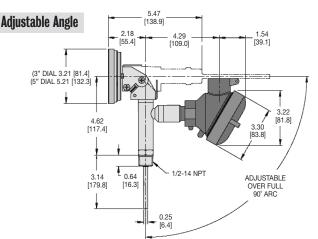


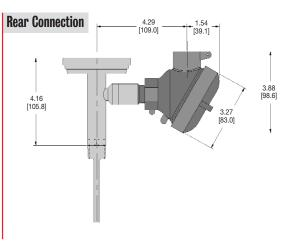
# **Bimetal Plus**

## **Options & Accessories**

## **Connection Head with Terminal Block or Transmitter**

The connection head is designed to provide a weatherproof, yet accessible conduit connection, and is used to house a terminal connection block or Trerice TRT30 Temperature Transmitter. The head is available with a screw cover (cast aluminum or stainless steel) or a flip cover (polypropylene), and includes a <sup>3</sup>/<sub>4</sub> NPT conduit connection.





The terminal block provides an electrical hook-up point within the connection head, allowing for quick and easy attachment of extension wiring. The Terminal Block is available with either a 2-wire (thermocouple) or 3-wire (RTD) connection. The Trerice TRT30 Series Temperature Transmitter will convert a thermocouple or output signal to a 2-wire 4-20 mA signal, thus eliminating electrical interference and allowing the signal to be transmitted over long distances. These units are specifically designed for installation into the connection head.





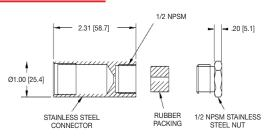
**Terminal Block** 

Specificat Model	Input	Accuracy	Adjustment Range	Maximum Output Load	Output Signal
MOUCI	mput	Accuracy	Aujustilient hange	Maximum Output Loau	output oigilai
TRT30	Type J, K or T Thermocouple	±0.1% of input span	±35% for both zero and span	Thermocouple: R max=(V supply-12V)/20 mA	4-20 mA
	or 100Ω Platinum RTD			RTD:	
	Platinum RTD			R max=(V supply-10V)/20 mA	

	Terminal Block		Transmitter		
Connection Head	Thermocouple	RTD	Thermocouple	RTD	
Aluminum screw cover	ABT	ABR	ATT	ATR	
Polypropylene flip cover	PBT	PBR	PTT	PTR	
Stainless steel screw cover	SBT	SBR	STT	STR	

#### Weatherproofed Conduit Connection (WCC)

The conduit connection allows the Trerice Bimetal Plus Thermometer to be mounted directly to conduit piping, or used in applications where sprays and washes may come in contact with the electrical connection. This option consists of a stainless steel conduit connection tube, a packing grommet and a stainless steel connection fitting. Note: The Bimetal Plus with RTD Sensor does not require this option for weatherproof protection, as the RTD connection and cable are sealed for outdoor use. Please order using Option Code **WCC** (weatherproofed conduit connection).



### How to Order

Specify the Optional Feature Code at the end of the Instrument Ordering Code. Sample Order Number: B856 06 05 TJC WCC

