


Valve Accessories & Controls

V200 Series Positioners

IN A SINGLE COMPACT AND RUGGED HOUSING

The V200 incorporates the flexibility of converting from a pneumatic unit to several versions of an electropneumatic unit, and the ability to add position feedback, in a matter of minutes, all in **one compact and rugged housing**. Maximum flexibility and versatility!!

With a rugged Nema 4X, IP 66 die cast aluminum housing, versatile polyester coating, optional Tufram or Nickel coatings, low -58F or high +325F temp options, and standard features like external zero and span adjustment, this unit expands the VAC offering to cover this "all in one" market for positioners. Add to this the excellent performance yet simple design, and the combination equals a real value.



The V200 Positioner



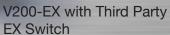
V200 E (electropneumatic) Options













V200E-0/10 Volt Unit



V200 Tufram Coated



V200E-GA Gas Approved Unit

Technical Specifications:

Positioners:	Pneumatic	Electropneumatic		
	V200P	V200E & -IS	V200-EX	V200-FF
Input Signal	3-15 PSI	4-20mA	4-20 mA	4-20 mA
Supply Pressure	20-145 PSI	20-145 PSI	20-145 PSI	20-100 PSI
Linearity error	<0.7% f.s.	<1.0% f.s.	<0.8% f.s.	<1.2% f.s.
Hysteresis	<0.4% f.s.	<0.6% f.s.	<0.5% f.s.	<0.9% f.s
Repeatability	<0.3% f.s.	<0.5% f.s.	<0.4% f.s.	<0.8% f.s.
Weight	3.2 lbs	3.8 lbs.	5.3 lbs.	5.4 lbs.
Temperature range	-40 to 185 °F	-40 to 185 °F	-40 to 185 °F	-20 to 158 °F
	-40 to 85 °C	-40 to 85 °C	-40 to 85 °C	-20 to 70 °C
Low Temp	-58 to 185 °F			
	-50 to 85 °C			
Extra High Temp (EHT)	-40 to 325 °F			
	-40 to 162 °C			

Spool/Pilot Valves	Standard /Low Bleed	High Gain	Super High Gain/High Flow
Air Delivery @87 PSI (600 kPa) Bleed Rate	28.3 scfm	31.5 scfm	50 scfm
@87 PSI (600 kPa) Pressure Gain	<.2 scfm 240:1	.83 scfm 1100:1	1.3 scfm 1100:1

Air connections 1/4" NPT Gauges 1/8" NPT Cable Entry 1/2" NPT

Ingress & corrosion protection—NEMA 4X and IP66

Standard coating Polyester

Feedback (not rated for EX or IS) Enclosure Nema 4X/IP 66 General Purpose:

Plug-in components directly into V200 series positioner housing

Can combine switches and 4/20 feedback

Conduit connections 1/2" NPT

Operating temp $-40 \text{ to } +185 \text{ °F} \quad (-40 \text{ to } +85 \text{ °C})$

Mechanical Switches:

2-Type: SPDT, V3

Max Load:

 Resistive
 (Inductive)
 Voltage

 15 A
 (3) A
 125/250 VAC

 0.25 A
 (0.1) A
 220 VDC

 0.5 A
 (0.2) A
 110 VDC

 8 A
 (7) A
 24 VDC

Reed Switches:

2-Type: SPDT-CO, Form C Contact rating: max 3W Voltage: Switching max 100 VDC Breakdown min 200 VDC Current: Switching max 0.20 A Carry max 1.3 A Contact resistance: 0.2 ohms

Contact capacitance: 0.3 pF 4/20 mA Position Feedback:

Voltage supply: 7-30 VDC

Output: 4-20 mA, 2 wire

Loop Impedance: max 850 ohms @ 24 VDC

Linearity error: <1.2% Hysteresis: <0.2%

Temp. Sensitivity: $< 0.1\%/10 \,^{\circ}\text{F} \, (5.5 \,^{\circ}\text{C})$

Other Options:

Potentiometer-Namur Sensors - Third party stackable EX mounting kits

Approvals—Positioners only

Ratings for hazardous locations:

V200-EX

ATEX-explosion protection

1487X, intrinsically safe EEx ia IIC T4/T5/T6 E121X, flameproof EEx d IIC T4/T5/T6

FM and CSA

Explosion Proof CL I, II Div 1 Grp B-G

Intrinsically Safe

FM CL I-II-III Div 1 Grp A-G CSA CL II Div 1&2 Grp E-G

CL III

Non Incendive

FM CL 1 Div2 Grp A-C

Temperature Class

Short circuit Ambient Temp Current-max max

T6 50 mA 140 °F (60 °C) T5 60 mA 158 °F (70 °C) T4 60 mA 185 °F (85 °C)

V200-IS (Intrinsically Safe)

ATEX

EEX ia IlcT4/T6



FM

CL1 Div1 Grp A B C D





CSA

EX ia CL1 Grp A B C D EX ia CL 1 Div2 Grp A B C D



Ordering Codes:

Pneumatic V200 P
Electropneumatic V200 E
Explosion Proof V200 EX
Intrinsically Safe V200 IS
Fail Freeze V200 FF

Spindle D1 Namur (standard)

For additional spindle options, please contact VAC or visit our website at www.vacaccessories.com

Front Cover

90 degree rotation9060 degree rotation6045 degree rotation4530 degree rotation30Blank scale00

Indicator Arrow A

Standard Beacon/Raised (Black/Yellow)

Optional Beacon/Raised (Red/Green)

BRG

Cam (standard) 90° C1 (standard)

For additional cam options, please contact VAC or visit our website at www.vacaccessories.com

Spool Valve Options (shipped with standard spool)

Standard (Low Bleed) SG/LB-Shipped as Standard

High Gain

Super High Gain/Flow

HG

SHGHF

Feedback Options FB 2 SPDT Mechanical Switches M 2 SPDT Reed Switches R 4-20 mA Transmitter mA Mech Switches w/transmitter **MmA** Reed Switches w/transmitter **RmA** 1 K potentiometer 1K 10 K potentiometer 10K

Options

Extra High Temp (Pneumatic only) (-40 to 325 F) **EHT** Low Temp (Pneumatic only) (-58 to 185 F) LT 0/10 Volt I/P (V200E only) 0/10V Gas Approved **GA ATEX ATEX** Tufram Coating (V200 P and E) **TUF** Nickel Coating (V200 P and E) NIC 24 Psi Spring (6-30) 6-30

Example:

V200E-D1-90-B-C1-FB-MmA

Electropneumatic with namur spindle, 90 degree cover, raised indicator, 90 degree cam, feedback with mechanical switches and 4/20~mA transmitter.

V200 Options/Features:



Flexible mounting for rotary or linear applications



Various Spool Valve Options

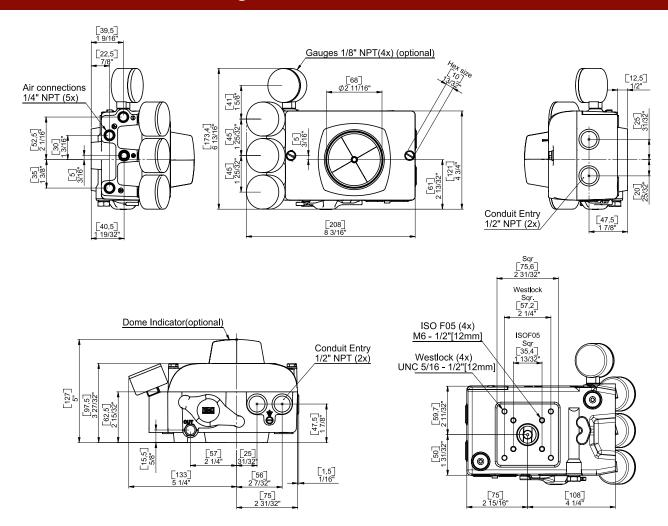


Internal I/p with simple loop test points.

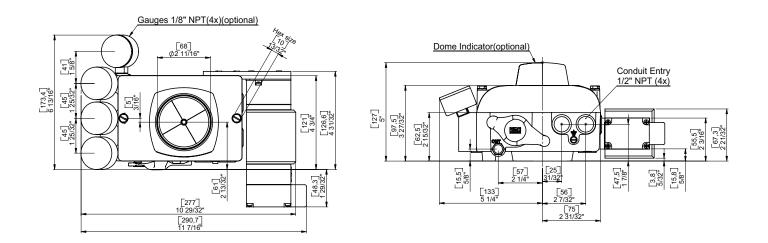


External zero and span adjustment-without removing the positioner cover

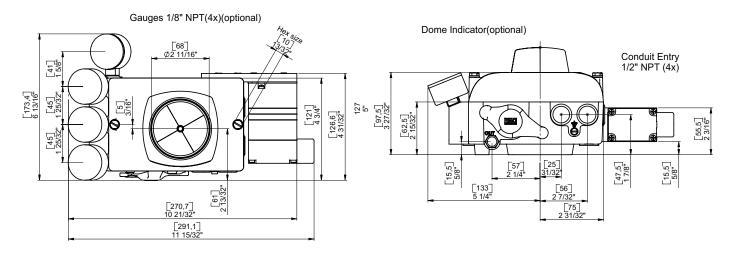
V200 Dimensional Drawings



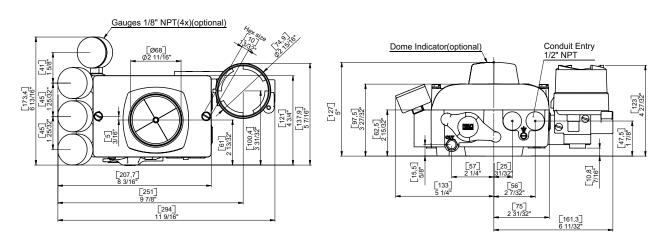
V200P, E, -IS, TUF, NIC, EHT, LT



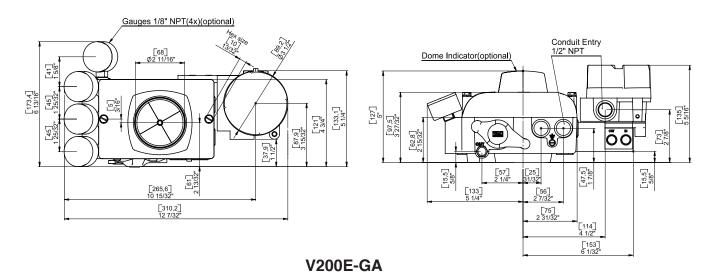
V200-FF



V200E 0-10V



V200-EX



NOTE: mm appear in parentheses

Retrofit your valve with a VAC Positioner—a "choice" of options!

Most industrial control valves are equipped with the valve manufacturer's "standard" positioner when the valve is first delivered. As these companies move into new generation products, they often leave behind a whole marketplace of product needs that don't "fit" the application needs. When these manufacturers' standard positioners need replacing, what choices are you offered? High prices, poor delivery, or discontinued products leave users without many options.

VAC wants to put "choice" back in the hands of these users. From a very basic and simple, pneumatic unit to standard or EX electropneumatic, to a complete line of digital positioners, the choice of replacing the manufacturer's "standard" positioner is back in your hands. VAC products offer the control accuracy you need, yet a simple rugged design (all metal housings) that is flexible and adaptable. The installed base of control valves is very important to users and to VAC.

We want to offer you either rotary or linear positioner products that "fit" the needs of the application and not limit your options. Retrofit with a VAC positioner, putting your positioner options back in your control.



Our way of doing business is just as simple as our products.

A solid, simply designed positioner, with high quality construction is just the start of the Valve Accessories and Controls story. Because we are a privately held, customer driven company, we can meet your needs much quicker, with a lot more flexibility.

A quality company must be a lot more than a quality product. Responding promptly and honestly, showing genuine interest in what we do and what you do, staying focused on our strengths, and being different in a positive way are important.

Sounds simple-we plan to keep it that way!



VALVE ACCESSORIES & CONTROLS

200 Jade Park • Chelsea, AL 35043 TEL: 205-678-0507 • FAX: 205-678-0510 info@vacaccessories.com

VALVE ACCESSORIES & CONTROLS SWEDEN AB

Box 580, Veddestavagen 13 SE-175 62 Jarfalla, SWEDEN TEL: +46 8 568 200 50 • FAX: +46 8 580 361 35 info@vac.se

VALVE ACCESSORIES & CONTROLS

12942 Bedford Falls Drive • Cypress, TX 77429 TEL: 713-493-2624 • Cell: 713-253-7781 FAX: 281-256-9399

randye@vacaccessories.com

VALVE ACCESSORIES & CONTROLS

292 Hendricks Road Bolton Landing, NY 12814 Phone 518-222-1170 FAX: 518-514-1262

bobg@vacaccessories.com